

Fig.22 An example of gating strategy for evaluation of SK SLAM HSCs and their proliferative state.

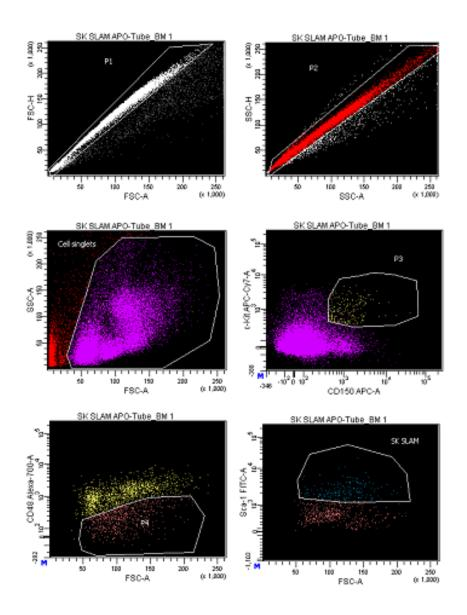




Fig.23a Gating strategy for SK SLAM apoptosis (continues on the next page)





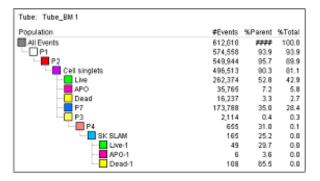


Fig.23b Gating strategy for the SK SLAM apoptosis.